


Vera C. Rubin Observatory Data Management

Community Science Use Cases

Melissa Graham, Christina Adair, Jim Annis, Jeff Carlin, Alex Drlica-Wagner, Leanne Guy, Greg Madejski, Andrés A. Plazas Malagón, Robert DePeyster

RTN-002

Latest Revision: 2023-04-20





Abstract

Draft user profiles and use cases by the Community Science Team (CST).





Change Record

Version	Date	Description	Owner name
1	2021-03-05	Released.	Melissa Graham
2	2023-04-19	Add user profiles.	Andrés A. Plazas
			Malagón

Document source location: https://github.com/rubin-observatory/rtn-002





Contents

1	Introduction	1
2	User Profiles for Science Validation of the Rubin Science Platform	2
	2.1 Portal Aspect	3
	2.2 Notebook Aspect	4
	2.3 Web Application Programming Interface (API) Aspect	5
	2.4 Integrated Aspects	6
	2.5 Accessibility	7
3	Use Cases	8
	3.1 Use Cases Template	9
	3.2 Generic Community Self-Help Using CST Resources	11
	3.3 Generic Sequence of Events from a CST Perspective	13
	3.4 A Camera Fault Requires Modification of the Alert Production System	15
	3.5 Large Queries: Community Self-Help Using CST Resources	17
	3.6 Science Platform Bug: A Help Desk Submission	19
	3.7 Survey Strategy Alteration for Photometric Redshifts	21
	3.8 A Science-Driven Modification to a Data Product	24
Α	References	26
В	Acronyms	26



Community Science Use Cases

1 Introduction

This document is a work in progress.

The Community Science Team (CST) in the Rubin System Performance department is generating a set of user profiles and use cases to capture the range of anticipated needs regarding community support for Rubin software and data products. These user profiles and use cases are being used to guide the developement of science validation processes for user-facing resources such as the Rubin Science Platform, documentation, tutorials, and activities. They are also being used to refine the Model for Community Science [RTN-004].

User profiles are designed to represent the diverse user community of the RSP: different experience and expertise backgrounds, scientific motivations, and accessibility needs. Four user profiles for each of the Notebook, Portal, and API aspects of the RSP have been drafted along the axes of user experience and science motivation. Two additional user profiles have been drafted: one to represent integrated use of the Notebook and Portal aspects, and one to represent accessibility needs.

These fourteen user profiles are subject to change.

Use cases for the support of scientists using the Rubin software and data products have been drafted in a format defined by model-based systems engineering (MBSE) practices. The seven use cases represent issues and support needs that involve, e.g., trouble with scientific analysis, instrumentation faults, software bugs.

These seven use cases are subject to change.

DRAFT 1 DRAFT



2 User Profiles for Science Validation of the Rubin Science Platform





2.1 Portal Aspect

User P1: A user with little experience using portal-like websites who wants to make exploratory color plots of different TNO populations and perform statistical analyses on them to determine potential correlations.

User P2: An experienced user (previous experience with e.g., MAST or IRSA) who will use the portal LSST Light curve classification (stars vs quasars vs AGNs or other objects).

User P3: A static science user with little portal experience looking for overlaps with other data sets by querying on annual data releases and deepCoadds. They want to produce publication-quality plots of data and images.

User P4: An experienced static science user that wants to determine queries for survey property maps and cross-correlate them with shape and photo-z catalogs for cosmic shear investigations.

DRAFT 3 DRAFT



2.2 Notebook Aspect

User N1: A time domain user with little experience in python and Jupyter Notebooks/Jupyter Lab, who is interested in light curves and periodograms of selected targets.

User N2: A time domain user experienced with programming experience, including python and Jupyter Notebooks, who is interested in detection and characterization of microlensing events across the sky.

User N3: A static science user with little Jupyter experience wants to Perform Point Spread Function (PSF) null tests for weak lensing analyses: for example, they wish to query residual PSF sizes and plot them as function of magnitude to look for residuals of the brighter-fatter effect (e.g., Jarvis et al 2017).

User N4: An experienced static science user interested in running different cluster-finding algorithms and assessing their performances under different metrics. Might need the use of batch resources.

DRAFT 4 DRAFT



2.3 Web Application Programming Interface (API) Aspect

User WA1: A time domain user with no previous experience with Astronomical Data Query Language (ADQL) queries who is interested in exploring what catalogs exist and which columns they contain for Rubin catalogs and catalogs from other surveys. They are interested in performing basic cross matching for low-redshift Type Ia supernovae studies.

User WA2: An experienced time domain user interested in discovery and characterization of variable strong lenses for potential follow up. They also want to monitor the list of existing strong lensing systems (cross matching with other lists). Eventually, the user will be interested in measuring time delays of multiply imaged transients and quasars.

User WA3: A static science user with little experience with the Web API aspect wants to check that measurements of cosmological observables from the various dark energy probes agree within expected uncertainties to check data consistency.

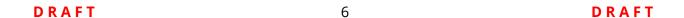
User WA4: An experienced static science user who wants to query shape and photo-z catalogs, measure two point correlation functions with an external package (*e.g.*, 11Treecorr") to produce a data vector. Then perform modeling and parameter sampling. This might need access to extra resources (batch processing).

DRAFT 5 DRAFT



2.4 Integrated Aspects

User IA1: A researcher who wants to first create exploratory plots and diagrams in the Portal, then perform computationally intensive calculations and catalog analyses in the Notebook Aspect.





2.5 Accessibility

User A1: A blind astronomer wants to identify characteristic peaks in sonified spectra to classify objects, e.g., black holes.





3 Use Cases



DRAFT 8 DRAFT



3.1 Use Cases Template

Use Case: *unique identifier number name (short active verb phrase)*

Characteristic Information

Trigger: the action upon the system that starts the use case, may be time event

Goal in Context: a longer statement of the goal, if needed

Primary Actor: a role name for the primary actor, or description Scope: what system is being considered black-box under design

Level: one of: Summary, Primary task, Subfunction

Preconditions: what we expect is already the state of the world

Success End Condition: the state of the world upon successful completion

Failed End Condition: the state of the world if goal abandoned

Main Success Scenario

put here the steps of the scenario from trigger to goal delivery, and any cleanup after

Step 1: *action description*Step 2: *action description*

Etc.

Extensions

put here there extensions, one at a time, each referring to the step of the main scenario

Alteration 1: IF *condition* THEN *action or sub-use case* Alteration 2: IF *condition* THEN *action or sub-use case*

Etc.

Sub-Variations

put here the sub-variations that will cause eventual bifurcation in the scenario

Variation 1: IF condition THEN list of sub-variations Variation 2: IF condition THEN list of sub-variations

Related Information (Optional)

Priority: how critical to your system / organization



Performance Target: the amount of time this use case should take

Frequency: how often it is expected to happen

Superordinate Use Case: optional, name of use case that includes this one Subordinate Use Cases: optional, depending on tools, links to sub.use cases

Channel to primary actor: e.g. interactive, static files, database

Secondary Actors: *list of other systems needed to accomplish use case*

Channel to Secondary Actors: e.g. interactive, static, file, database, timeout

Open Issues (Optional)

list of issues about this use cases awaiting decisions

Schedule

Due Date:

DRAFT 10 DRAFT



3.2 Generic Community Self-Help Using CST Resources

Use Case: 001 Generic Community Self-Help Using CST Resources

Characteristic Information

Trigger: Community member posts a request for help in the forum hosted by the CST.

Goal in Context: a longer statement of the goal, if needed

Primary Actor: Community member.

Scope: CST Online Resources

Level: one of: Summary, Primary task, Subfunction

Preconditions: An online web forum (or open help desk) with active participation from expe-

rienced community members exists.

Success End Condition: The community helps itself and solves the issue.

Failed End Condition: The community cannot solve the issue and the SP-CST must ingest it.

Main Success Scenario

Step 1. A user makes a post on the LSST Community web forum detailing their issue.

Step 2. Community members reply with suggestions.

Step 3. The user solves their issue and marks their post solved.

Extensions

none

Sub-Variations

Variation 1. IF the community does not have the relevant expertise THEN the issue is submitted to the SP-CST.

Related Information (Optional)

Priority: High (the system must be able to accommodate this activity)

Performance Target: Days

Frequency: High



Superordinate Use Case: Subordinate Use Cases: Channel to primary actor: Secondary Actors: Channel to Secondary Actors:

Open Issues (Optional)

list of issues about this use cases awaiting decisions

Schedule

Due Date:

DRAFT 12 DRAFT



3.3 Generic Sequence of Events from a CST Perspective

Use Case: 002 The CST Solves an Issue

Characteristic Information

Trigger: The issue is identified by the Primary Actor.

Goal in Context: User submits Help Desk request for a potential Camera issue.

Primary Actor: A scientist within the project and/or the scientific user community of the Rubin

Observatory.

Scope: Community Engagement Team

Level: Primary Task

Preconditions: Operations phase has started.

Success End Condition: The issue is resolved and the scientific performance of the Rubin Ob-

servatory is maintained or increased.

Failed End Condition: The issue is not resolved and the scientific performance of the Rubin

Observatory is negatively impacted.

Main Success Scenario

Step 1: Identify individuals with the relevant expertise.

Step 2: Understand the issue and how it threatens scientific performance.

Step 3: Define the importance and urgency of the issue.

Step 4: Develop a strategy to resolve the issue.

Step 5: Work to implement the resolution.

Step 6: Review and close the issue.

Extensions

Alteration 1.1. IF the issue evolves THEN new individuals with expertise are identified.

Alteration 1.2. IF all identified individuals needed to resolve the issue are from the science user community THEN they may proceed without formally completing steps 2-5, but should still review and close the issue.

Alteration 2.1: IF the issue evades understanding THEN new individuals with expertise are identified.

Alteration 2.2. IF the issue does not threaten scientific performance THEN it may not require

DRAFT 13 DRAFT



a resolution, and could be reviewed and closed after skipping steps 3, 4, and 5.

Alteration 3.1. IF the issue is deemed unimportant or non-urgent THEN it may not require a resolution, and could be reviewed and closed after skipping steps 3, 4, and 5.

Alteration 4.1: IF a strategy cannot be developed THEN return to steps 1-3.

Alteration 5.1: IF work to implement a resolution is not completed THEN return to step 4.

Alteration 6.1: IF the resolution does not pass review THEN return to step 4.

Sub-Variations

Variation 5.1: As work proceeds, new (related) issues may be spawned as children.

Related Information (Optional)

Priority: TBD as part of the main success scenario

Performance Target: the amount of time to resolve issues will be very issue-dependent

Frequency: the frequency of different issue types will depend on the issue itself

Superordinate Use Case: Subordinate Use Cases:

Channel to primary actor: interactive communication

Secondary Actors: Rubin Observatory scientists and Rubin science community users

Channel to Secondary Actors: interactive communication

Open Issues (Optional)	O	pen	Issues	(O	ptior	nal)
-------------------------------	---	-----	--------	----	-------	------

Schedule

Due Date:

DRAFT 14 DRAFT



3.4 A Camera Fault Requires Modification of the Alert Production System

Use Case: 003 Observatory Personnel Detect a Fault, Leads to Change in Alert Production Pipeline

Characteristic Information

Trigger: A fault in one of the Raft Electronics Boards (a sensor).

Goal in Context: This fault causes and abnormally high number of DIASource detections for that sensor, most of which are appropriately flagged as artifacts by the real/bogus algorithm and do not become Alerts, but some are not flagged and are released.

Primary Actor: The System Performance Verification and Validation (SP-VV) Lead Scientist

Scope: alert production, broker community

Level:

Preconditions: Operations

Success End Condition: The sensor anomaly is solved by modifying the Alert Production (AP) pipeline.

Failed End Condition: Bogus DIASources from this sensor fault continue to be released as Alerts.

Main Success Scenario

Step 1: Rubin Observatory Operations team monitors verification and validation outputs during the night.

Step 2: Night staff notice an anomalous spike in the number of DIASources detected.

Step 3: Night staff run diagnostics to isolate the excess DIASources to a single sensor, identify the underlying fault, and determine that the hardware cannot be quickly/easily fixed (i.e., sensor will have to be replaced).

Step 4: Night staff summarize their findings for the SP-VV Lead Scientist.

Step 5: SP-VV team runs further diagnostics and coordinates with Data Production (DP) to plan a fix.

Step 6: DP implements the fix (e.g., retraining the real/bogus characterization).

Step 7: SP-VV and DP coordinate with the CST to summarize the issue, it's fix, and potential science impacts for the community.

DRAFT 15 DRAFT



Extensions

Alteration 5.1: IF a significant amount of the anomalous DIASources were released as Alerts THEN SP-VV team coordinates with the CST to prepare an initial statement describing the fault and it's impact on the Alert stream, to be posted to the Community Forum and sent to a community brokers email list.

Sub-Variations

Variation 3.1: IF the sensor anomaly is fixed with hardware THEN a software fix might not be necessary

Related Information (Optional)

Priority: High

Performance Target: identify scope of issue within one day; apply fix to AP within a week

Frequency: Low

Superordinate Use Case: Subordinate Use Cases:

Channel to primary actor: Internal discussions via Slack channels

Secondary Actors: CST, DP, science users

Channel to Secondary Actors: posts to the science users via the Community Forum

Open Issues (Optional)

Schedule

Due Date:

DRAFT 16 DRAFT



3.5 Large Queries: Community Self-Help Using CST Resources

Use Case: 004 Large Queries: Community Self-Help Using CST Resources

Characteristic Information

Trigger: A user's request for help posted on the LSST Community web forum.

Goal in Context: A user receives assistance in executing large queries on a Rubin data prod-

uct.

Primary Actor: The System Performance Community Engagement Team (SP-CST)

Scope: SP-CST

Level:

Preconditions: In-Operations, with users accessing the Rubin Science Platform Notebook As-

pect, for which training tutorials exist and are served by the SP-CST

Success End Condition: The user has a path towards solving their issue. Failed End Condition: The user does not know how to solve their issue.

Main Success Scenario

Step 1: A user makes a post on the LSST Community web forum detailing issues they are having in querying the Object catalog from the latest data release (their Jupyter Notebook will not run.)

Step 2: Other users and an SP-CST member respond to the post with advice about their query.

Step 3: Discussion thread on the post realizes the user needs more computational resources.

Step 4: The user applies to the Resource Allocation Committee for additional processing.

Extensions

Step 4 Alteration: Optional addition, the SP-CST add this user's particular case to documenation about large queries to avoid such issues in the future.

Sub-Variations

DRAFT 17 DRAFT



Related Information (Optional)

Priority: Low

Performance Target: a few days at most

Frequency: probably pretty often

Superordinate Use Case: Subordinate Use Cases:

Channel to primary actor: Interactive (web forum)

Secondary Actors: other community users

Channel to Secondary Actors: Interactive (web forum)

Open Issues (Optional)

Schedule

Due Date:

DRAFT 18 DRAFT



3.6 Science Platform Bug: A Help Desk Submission

Use Case: 005 Science Platform Bug: A Help Desk Submission

Characteristic Information

Trigger: Help desk submission

Goal in Context: address bug in Rubin Science Platform (RSP)

Primary Actor: CST member Scope: the science platform

Level:

Preconditions: The RSP is operating and has users. Some ticketing system is operating. The

ticket has been submitted.

Success End Condition: The ticket is resolved by either: (1) solving user issue that is not actually a bug, or (2) identifying the bug and providing information to the RSP. I guess the real success end condition is correction of the bug, but more relevant for the CST team is probably providing a short-term workaround.

Failed End Condition: Bug is not able to be reproduced and no work around is available.

Main Success Scenario

Step 1: CST confirms bug is reproducible.

Step 2: CST communicates bug to RSP developers.

Step 3: CST provides work-around to user.

Step 4: RSP developers fix bug.

Step 5: New RSP version rolled out.

Extensions

Sub-Variations

DRAFT 19 DRAFT



Related Information (Optional)

Priority: most will probably be low priority

Performance Target: days to weeks

Frequency: infrequent Superordinate Use Case: Subordinate Use Cases:

Channel to primary actor: interactive via Help Desk

Secondary Actors: Rubin Science Platform developers in Data Production Dept.

Channel to Secondary Actors: interactive, e.g., JIRA

Open Issues (Optional)

Schedule

Due Date:

DRAFT 20 DRAFT



3.7 Survey Strategy Alteration for Photometric Redshifts

Use Case: 006 Survey Strategy Alteration for Photometric Redshifts

Characteristic Information

Trigger: DESC photo-z and weak lensing working groups determine that their projected photo-z statistics fall short of the LSST SRD year 10 target values for photo-z quality, and the DESC spokesperson communicates this formally to the SP-CST lead via email.

Goal in Context: As the Rubin Observatory intends to meet the science requirements of its LSST servey, staff will need to study and implementent changes to the survey strategy to aquire the right data to meet the photometric redshift statistics requirements.

Primary Actor: SP-CST lead, upon receipt of email, opens an issue in an issue tracking system. Scope: We are designing the interaction of the survey performance team with the observatory operations team as a formal request for a change comes from the science community. Level: Summary

Preconditions: This scenario envisions the Observator is in full operations and that data has been released to the science collaborations. Likely this is year 4 of the survey and year 3 data is under study by the DESC. It takes time for science collaborations to understand the limitations of the data and the likely lag from data release to formal feedback is a year. The scenario envisions that most scientists believe that the limitations of the photo-zs can be improved by changing the kind of data being acquired as opposed to changing the algorithms.

Success End Condition: A year's worth of new data improves the photo-z statistics as expected, and the DESC photo-z and weak lensing working groups can project the 10 year data meeting requirements.

Failed End Condition: The photo-z statistics remain stubbornly high. The SRD photo-z requirements are not met, and the leading systematic on the weak lensing cosmology results is the photo-z statistics. This limits the precision of the resulting cosmological parameters.

Main Success Scenario

- 0. The DESC determines there is an issue in the photo-zs and communicates this to the SP-CST.
- 1. SP-CST creates an issue ticket assigned to the Community Scientist with expertise in cosmology adding relevant watchers from the SP Survey Scheduling Team (SP-SST), Data Production Algorithms and Pipeline Team (DP-AP), and Observatory Operations Observatory Science

DRAFT 21 DRAFT



Team (OO-OS).

- 2. A meeting is organized with DESC scientists, SP-CST, SP-SST, DP-AP, OO-OS representatives, and members of the Survey Cadence Optimization Commitee (SCOC) with the agenda of deciding what the next steps are. It is decided to perform simulations of a cadence that increases u and y band cumulative exposure times.
- 3. The SP-SST publishes a Community post describing the issue and the actions being taken and responds to the DESC spokesperson.
- 4. The SP-SST generates the OpSim results with standard metrics.
- 5. The DESC (and other science collaborations) evaluate the simulations to determine impact on the issues with the weak lensing and photo-z as well as on all other science cases of concern and sumbits reports back to the SCOC.
- 6. The SCOC meets (≈6 months) and decides to recommend a u-band focus for year 9 to the Directorate. The written summary of their discussion is provided to the SP-CST.
- 7. The SCOC written summary is made publicly available by the SP-CST.
- 8. The issue ticket is closed.

Extensions

Sub-Variations

Related Information (Optional)

Priority: This issue is of high priority but is not particularly urgent.

Performance Target: The time from opening to closing the ticket should be <1 year. Frequency: Issues affecting the wide field cadence are likely every couple of years.

Superordinate Use Case: Subordinate Use Cases:

Channel to primary actor: interactive (email) Secondary Actors: SP-SST, DP-AP, OO-OS, SCOC Channel to Secondary Actors: interactive (JIRA)

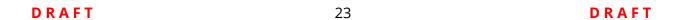
DRAFT 22 DRAFT



Open Issues (Optional)

Schedule

Due Date:





3.8 A Science-Driven Modification to a Data Product

Use Case: 007 A Science-Driven Modification to a Data Product

Characteristic Information

Trigger: A manuscript is published in the literature that highlights and issue with Rubin Observatory Data Release products. This paper is seen by a CST member, who passes it along to the Community Scientist and Science Collaboration with the relevant expertise.

Goal in Context: While the Data Releases will be subject to verification and validation before release, it is inevitable that sub-optimal outcomes for certain science goals will be identified as a result of data processing decisions that were taken (or weren't even considered). The CST and the DRP team need to implement processes to (1) assess the possible impacts of alterations to the code base that solve the issue, and (2) if possible, incorporate code changes that mitigate the emergent scientific issue while not compromising overal DRP results.

Primary Actor: The CST member with primary expertise in transients.

Scope: Data Release Production

Level:

Preconditions: A Data Release has occurred, with sufficient time passed for scientists to carry research projects through to publication.

Success End Condition: The DRP team implements and tests and algorithmic change that solves the problem.

Failed End Condition: A solution is either not identified, or is deemed deterimental to other aspects of data quality, and the systematic offset in nuclear transient occurrence rates with galaxy host types remains unchanged.

Main Success Scenario

- 1. A manuscript is published in the literature that highlights a systematic offset in the detection efficiency of nuclear transients in different types of host galazies with Rubin Observatory Data Release products.
- 2. This paper is brought to the attention of a CST member, who creates an Issue Ticket assigned to the Community Scientist(s) and Science Collaboration(s) with the relevant expertise (in this case, predominantly time-domain science and the TVS SC).
- 3. The Community Scientist and other relevant parties investigate the issue and identify a possible cause in the DM pipelines.

DRAFT 24 DRAFT



- 4. The ticket is discussed with DM developers, who identify possible improvements to mitigate the issue, and consider the possible side effects of implementing those changes.
- 5. DM developers implement the code changes on a ticket branch, and the relevant CST and/or TVS-SC verify that the new algorithm decreases (or removes) the systematic offsets with host galaxy type from the delivered detection efficiencies, while not adversely affecting other pipeline outputs.
- 6. The changes are merged to the science pipelines, and one of the relevant parties defines a metric that can be monitored each time a new version of the Science Pipelines and DRP is released.
- 7. The CST member details the mitigation and demonstrates its outcome in a public-facing document (e.g., a DM Tech Note or similar), and the issue is closed.

Extensions

Altered Step 5.1: Relevant CST and/or TVS-SC members test the new algorithm to assess whether it improves the formerly low detection efficiencies in certain types of host galaxies. During this verification, it is discovered that the changes that were made (e.g., lowering detection thresholds near resolved galaxies) adversely affected other scientific data products. Altered Step 5.2: It is decided that it is not acceptable to sacrifice data quality of other pipeline products to solve this issue with galactic transients. As an alternative, a method is devised that does not require new or altered measurements, but instead uses existing measurements such as offset from the nearest galaxy, color, morphology, etc. to derive a classification scheme that more accurately captures the subtlety of identifying transients in galaxy nuclei.

Sub-Variations

Related Information (Optional)

Priority: Not urgent, but important to have a process to deal with emergent science effects such as this. The amount of effort to be spent will depend on how frequency issues like this come to our attention.

Performance Target: 1-3 months

Frequency: 4-8 times per year (most likely all clustered in a period shortly after data releases) Superordinate Use Case:

DRAFT 25 DRAFT



Subordinate Use Cases:

Channel to primary actor: Personal communication (email, Slack, or during regular meetings)

to CST or individual Community Scientist

Secondary Actors: Data Management developer(s), interested Science Collaboration mem-

bers

Channel to Secondary Actors: Email or Slack (perhaps first passing through the DM-SST?)

Open Issues (Optional)

Schedule

Due Date:

A References

[RTN-004], Team, T.C.E., the Operations Executive Team, 2022, *Guidelines for Community Participation in Data Preview 0*, RTN-004, URL https://rtn-004.lsst.io/, Vera C. Rubin Observatory Technical Note

B Acronyms

Acronym	Description
ADQL	Astronomical Data Query Language
AP	Alert Production
API	Application Programming Interface
CST	Community Science Team
DESC	Dark Energy Science Collaboration
DM	Data Management
DM-SST	DM System Science Team

DRAFT 26 DRAFT



DP	Data Production
DRP	Data Release Production
IRSA	Infrared Science Archive
LSST	Legacy Survey of Space and Time (formerly Large Synoptic Survey Tele-
	scope)
MAST	Mikulski Archive for Space Telescopes
MBSE	Model Based Systems Engineering
OS	Operating System
OpSim	Operations Simulation
PSF	Point Spread Function
RSP	Rubin Science Platform
RTN	Rubin Technical Note
SC	Science Collaboration
SCOC	Survey Cadence Optimization Committee
SP	System Performance
SRD	LSST Science Requirements; LPM-17
SST	Subsystem Science Team
TBD	To Be Defined (Determined)
TNO	trans-Neptunian object
TVS	Transients and Variable Stars Science Collaboration
photo-z	photometric redshift

DRAFT 27 DRAFT